

IW/IWP Series

Harsh Environment Tube Heater

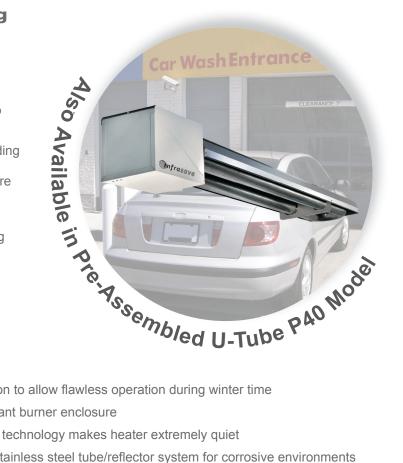


Moisture-proof, efficient heating for harsh environments

IW/IWP Series is suitable for all industrial and commercial spaces that may be wet, damp or contain airborne contaminants. They hold the highest energy efficiency ratings in all of North America converting up to 50% of gas input into usable radiant energy.

Unlike conventional heaters that only warm the surrounding air, the radiant energy from IW/IWP Series is immediately absorbed by everyone below creating a more comfortable atmosphere.

Experience Counts: Infrasave is the worldwide market leader and most trusted brand with over 2 million heating appliances sold.



Features

- Frost-free protection to allow flawless operation during winter time
 - Moisture resistant burner enclosure
 - Whisper-Jet technology makes heater extremely quiet
 - Optional stainless steel tube/reflector system for corrosive environments
 - Aluminized steel tube system ensures durability and corrosion-free operation

Optional Accessories See back for more details.

- NEMA 4X Thermostat
 Horizontal Flue Vent Terminal
 Elbow Kit

Also Available in stainless steel burner box

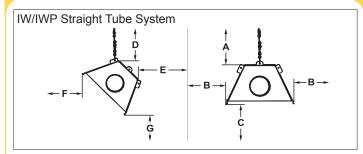
Contact us today for a FREE design and quote!

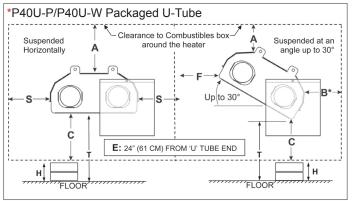
1-877-446-3727 | csr@infrasave.com | www.infrasave.com

IW/IWP Series - Technical Specifications & Optional Accessories

Information below is intended only as a reference and should not be used when installing equipment. Please ensure you locate the most recent instruction manual for accurate and up to date information

Clearances to Combustibles





MODELS	SUSPENDED AT AN ANGLE UP TO 45°				SUSPENDED HORIZONTALLY		
	D	E	F	G	Α	В	С
IW/IWP 200	13"	6"	74"	70"	14"	44"	76"
IW/IWP 175	12"	6"	72"	68"	13"	42"	74"
IW/IWP 155	5.5"	1"	44"	64"	3.5"	19"	64"
IW/IWP 130	4.5"	1"	35"	60"	3.3"	11"	60"
IW/IWP 110	3.5"	1"	26"	54"	2"	10"	54"
IW/IWP 80	3"	1"	23"	38"	1.75"	6"	38"
IW/IWP 60	2.5"	1"	17"	34"	1.5"	5.5"	34"
IW/IWP 45	2.75"	1"	24"	32"	2.25"	7"	32"
P40U-IP/P40U-IW*	12"	12"	36"	55"	12"	24"	55"

Optional Accessories

NEMA 4X Rated Thermostat	JS-0570-XX
4" Horizontal flue vent terminal (wall)	JA-0528-XX
90° Elbow kit with reflector cap (Combine with two 90° to create 180° elbow)	JS-0508-JZ
#2 Lion chain	JL-0800-XX
Tuxedo Grille – Matte Black 10 ft. Kit (Straight Tubes Only)	TG-0010-XX
Protective Guard Screen (P40U-P & P40-W Only)	JS-0502-UR-GK

Consult your local authorized dealer for other Infrasave accessories:

- Line-voltage and 24V thermostat and controls
- Side reflector extensions

Additional resources:





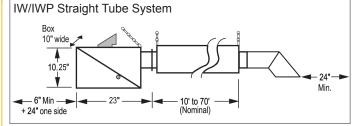


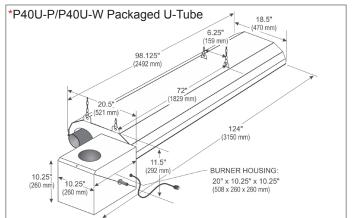


Find a Distributo

Distributor info:

Dimensions and Specifications



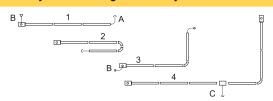


MODEL	INPUT (BTU/	HEATER LENGTH						
	HR) U.S.A.* SEA LEVEL TO 2,000' CANADA*: SEA LEVEL TO 4,500'		20'	30'	40'	50'	60'	70'
IW/IWP 200	200,000							
IW/IWP 175	175,000							
IW/IWP 155	150,000							
IW/IWP 130	130,000							
IW/IWP 110	110,000			-	-	-		
IW/IWP 80	80,000				-			
IW/IWP 60	60,000							
IW/IWP 45	45,000							
P40U-IP/P40U-IW*	40,000							
HEATER LENGTH		10'4"	21'7"	31'3"	40'11"	50'7"	60'3"	69'11"
SHIPPING WEIGHT (LBS.)		100	150	200	240	315	360	430

*HIGH ALTITUDE: De-rate heater 4% for each additional 1,000 ft. of elevation

Gas Pressure	Line Minimum:	5" W.C. NG	11" W.C. LP			
	Line Maximum:	14" W.C. NG	14" W.C. LP			
	Manifold	3.5" W.C. NG	10" W.C. LP			
Gas Inlet	1/2"					
Flue & Air Vent	4"					
Electrical	120V, 60 Hz, 1.5 AMPS					

Flexible Layout of Straight Tube Systems



System Configuration

- 1. Straight line
- 2. "U" tube with two 90° elbow kits
- 3. "L" tube with 90° elbow kit 4. Common 6" TEE flue vent

- **Venting Options**A. 4" flue vent through wall or roof
- B. 4" intake air from wall or roof
- C. 6" common vent through wall or roof





