

# SUBMITTAL DATA

# P40U SERIES Models: P40U P40U-P P40U-W

POSITIVE PRESSURE SERIES GAS FIRED INFRA-RED TUBE HEATERS

PROJECT:			
ENGINEER:			
CONTRACTOR:			
DISTRIBUTOR:			
SCHWANK MODEL #:	P40U	P40U-P	P40U-W
FUEL:	N.G.	L.P.G.	
APPROVED BY:			
DATE:			
APPROVAL #:			





### NOTICE:

Schwank reserves the right to make changes to equipment and specifications without obligation or notification.

This publication, or parts thereof, may not be reproduced in any form, without prior written consent from Schwank.

Unauthorized use or distribution of this publication is strictly prohibited.

### Schwank

2 Schwank Way Waynesboro, Georgia, USA 30830

5285 Bradco Boulevard Mississauga, Ontario, L4W 2A6

**Customer and Technical Services** 

Phone: 1-877-446-3727 Fax: 1-866-361-0523

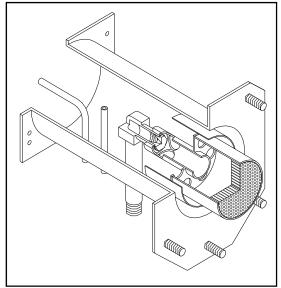
e-mail: csr@schwankgroup.com

www.schwankgroup.com

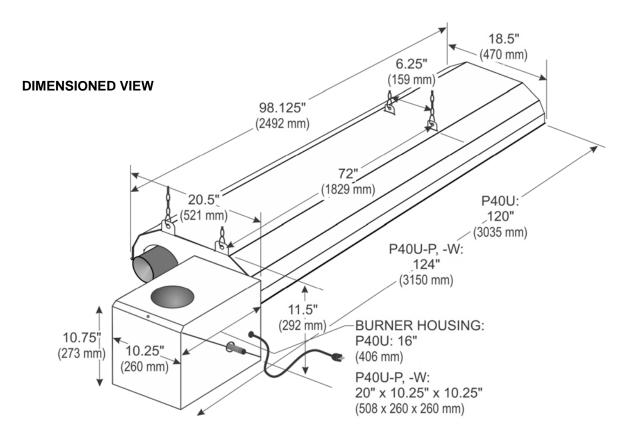
Quar	Quantity On Project					
P40	DAOLI	Indoor Commercial / Industrial; Painted drop-jaw service burner housing				
	P400	Dimensions: 120" L x 20" W x 12" H (3035 mm x 508 mm x 305 mm)				
	D4011 D	Outdoor / Wet Environments; Powder coated weather tight burner housing				
	P40U-P	Dimensions: 124" L x 20" W x 12" H (3150 mm x 508 mm x 305 mm)				
	P40U-W	Outdoor / Harsh Environments; Stainless steel weather tight burner housing				
		Dimensions: 124" L x 20" W x 12" H (3150 mm x 508 mm x 305 mm)				

All P40U Models: Factory assembled (burner to tube/reflector system)				
Capacity:	40,000 Btuh (12kW) 0 to 4,500 ft. (1,370 m) ABOVE SEA LEVEL			
Shipping Weight :	105 lb. (47.6 kg)			
Assembly Weight:	96 lb (43.5 kg)			
Turbulator:	36" (914 mm) Burner side tube; 90" (2286 mm) Vent side tube			
Flue Vent / Air Duct:	4" (102 mm)			
Gas Inlet:	1/2" NPT (12.7 mm)			
Gas Connector:	USA: 1/2" x 24" Stainless steel - supplied with heater			
	Canada: 1/2" x 30" Type 1 Gas Hose - supplied with heater			
Manifold Pressure:	3.5" w.c. NG (0.87 kPa); 10" w.c. LPG (2.49 kPa)			
Line Minimum:	5" w.c. NG (1.25 kPa); 11" w.c. LPG (2.74 kPa)			
Line Maximum:	14" w.c. NG or LPG (3.49 kPa)			
Electrical:	120V, 60 HZ 145 VA			
Thermostat:	Factory ready for 24Vac or 120Vac thermostat			

# **CUT-AWAY BURNER VIEW**

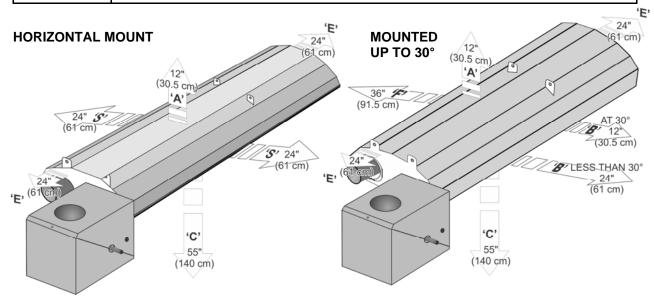


OPTIONAL ACCESSORIES		QTY ON PROJECT
FRESH AIR INTAKE WALL HOOD (P40U)	JS-0532-VC	
Fresh Air Hood supplied with P40U-P & P40	DU-W	
ROOF VENT TERMINAL 102 mm (4")	JA-0530-XX	
ROOF VENT TERMINAL 152 mm (6")	JA-0531-XX	
WALL VENT TERMINAL 102 mm (4")	JA-0528-XX	
WALL VENT TERMINAL 152 mm (6")	JA-0529-XX	
FLUE VENT TEE (102 mm x 102 mm x 152 mm) (4" x 4" x 6")	JA-0514-XX	
COUPLING KIT FOR TEE	JA-0516-SW	
TRU-TEMP 24V SET BACK THERMOSTAT	JM-0150-XX	
24 VOLT DIGITAL THERMOSTAT	JS-0569-WR	
THERMOSTAT 120 VOLT	JL-0772-XX	



### MINIMUM CLEARANCES TO COMBUSTIBLE SURFACES OR MATERIALS

MODELS	SUSPENDED HORIZONTALLY			SUSPENDED AT AN ANGLE UP TO 30 DEGREES			
	TOP (A) inches (cm)	BELOW (C) inches (cm)	SIDES (S) inches (cm)	TOP (A) inches (cm)	BELOW (C) inches (cm)	FRONT <b>(F)</b> inches (cm)	BEHIND (B) inches (cm)
P40U P40U-P	<b>12</b> (30.5)	<b>55</b> (140)	<b>24</b> (61)	<b>12</b> (30.5)	<b>55</b> (140)	<b>36</b> (91.5)	<b>12</b> (30.5)
P40U-W	'E': Clearance from 'U' end of heater (horizontal or angled): 24" (61 cm)						



# **COMPONENT DESCRIPTION**

	IGNITION	FENWAL 3 TRIAL DIRECT SPARK MODULE
		SCHWANK TRU-TEMP (24V) SET BACK THERMOSTAT WITH RADIANT & AMBIENT SENSORS, AND AUTOMATIC UNOCCUPIED SETBACK MODE
	THERMOSTAT OPTIONS	24V DIGITAL THERMOSTAT NOTE: MULTIPLE HEATERS PER 24V THERMOSTAT REQUIRE CONTROL CENTER KIT JM-0303-KT
		LINE VOLTAGE THERMOSTAT
		THERMOCONTROL PLUS CONTROLLER
HEATER 'U' TUBE 16 GA. x 4 Inch (102 mm ) DIAMETER ALUMINIZED STEEL SWAGE		16 GA. x 4 Inch (102 mm ) DIAMETER ALUMINIZED STEEL SWAGED AT VENT END
	COMBINATION GAS VALVE	HONEYWELL 24 VOLT  NATURAL GAS: 3.5" w.c. (0.87 kPa) AT MANIFOLD
	ONO VALVE	PROPANE GAS: 10" w.c. (2.49 kPa) AT MANIFOLD
	REFLECTORS	ALUMINIZED STEEL REFLECTORS ARE CLOSED AT START AND END OF TUBE SYSTEM BY MEANS OF END PLATE HANGERS
	HANGERS	EXTEND THROUGH REFLECTOR; SUSPENSION 72" (1829 mm) ON CENTER
BU	RNER HOUSING	<b>P40U</b> : BOTTOM FOLDS AWAY, PROVIDING ACCESS FROM TWO SIDES, END AND BOTTOM
	·	P40U-P: POWDER COATED WEATHER TIGHT
	·	P40U-W: STAINLESS STEEL WEATHER TIGHT
	BURNER	INCORPORATES EFFECTILE CERAMIC BURNER HEAD WITH MINIMUM OF 835 GAS/AIR PORTS
	·	COMPLETE WITH OPERATION STATUS INDICATOR LIGHTS
	TRANSFORMER	120/24VAC; 20VA
	SAFETY SWITCHES	TWO SEPARATE AIR PRESSURE SWITCHES PROVE ADEQUATE COMBUSTION AIR AND SENSE BLOCKED FLUE
	STATUS INDICA- TOR LIGHTS	GREEN: CALL FOR HEAT; YELLOW: IGNITION TRIAL; RED: FLAME ESTABLISHED
	COMBUSTION AIR	COMBUSTION AIR DUCTED DIRECTLY TO INTAKE OF BLOWER
	TERMINAL BLOCK	ALL WIRING CONNECTIONS BY MEANS OF COMMON TERMINAL BLOCK; JUMPER: FOR 120V THERMOSTAT; REMOVE FOR 24V THERMOSTAT
	ELECTRICAL CORD	1220 mm (4') LENGTH 16/3 ELECTRICAL SUPPLY CORD WITH 3 PIN GROUNDED PLUG